



Copyright © 2012 Concordia Publishing House 3558 S. Jefferson Ave., St. Louis, MO 63118-3968 1-800-325-3040 • www.cph.org

All rights reserved. Unless specifically noted, no part of this publication may be reproduced, stored in a retrieval system, or transmitted, in any form or by any means, electronic, mechanical, photocopying, recording, or otherwise, without the prior written permission of Concordia Publishing House.

Illustrations by Dana Regan

Written by Jeanette Dall, Lorraine Groth, Corrie Klatt, Gail Pawlitz, Diane Tinker, and Marilyn Wiesehan

Some finger plays originally published in Our Life in Christ® @ CPH and Growing in Christ® @ CPH.

Edited by Lorraine Groth

All Scripture quotations are from the ESV Bible® (The Holy Bible, English Standard Version®), copyright © 2001 by Crossway Bibles, a publishing ministry of Good News Publishers. Used by permission. All rights reserved.

Manufactured in the United States of America

1 2 3 4 5 6 7 8 9 10 21 20 19 18 17 16 15 14 13 12

# Contents

#### Introduction

Purpose Tips for Success 6 6

#### PART 1: SUNDAY SCHOOL TIME

### **Transitions and Wiggles Out**

Jump for Joy	7
Clap for Jesus	8
Wiggles Out	8
Jesus Is with Us	8
My Body	9
Clean Up	9
Time to Listen	10
Focusing Attention	10

### Learning about God

l'm Glad	11
Learning about Jesus	11
Jesus Knows My Name	12
Church Manners	12
God's House	13
l'm Sorry	13

#### **Prayers**

Jesus Listens	14
When I Pray	14
Thank-You Litany	15
Thank You, God	15
Loving Hands	15

#### **Church Year**

Church-Year Colors	16
Advent	17
Advent Counting	17
Advent Waiting	17
Christmas	18
Epiphany	18
Lent	19
Palm Sunday	19

~

Good Friday 19 Easter Day 20 Ascension 20 Pentecost 21 Holy Trinity 21 St. Michael and All Angels 22 **Reformation Day** 22 All Saints' Day 23 **Apostles' Creed** God the Father 23 Jesus, God's Son 24 God the Holy Spirit 25 God's Care God Is Good to Me 26 God Is with Me 26 God Cares for Me 27 God Gives Me 27 Jesus Loves Me 27 **Bible Words** God's Word 28 Here Is the Bible 28 **Snack Time** Thank You, God 29 Thank You for Our Food 29 Thanks 29 **Going Home** Good-bye 30 **Closing Prayer** 30

0.-

Mz

#### **PART 2: BIBLE STORIES**

# The Story of Creation

God Creates the World	31
God Creates Adam and Eve	32

# The Fall and the Flood

Sin Enters the World	33
Cain and Abel	34
Noah and the Flood	35
Rainbow Hug	36
Noah, Noah, What Do You See?	36

### Abraham and Isaac

God Calls Abraham	37
Abraham Rescues Lot	37
God's Covenant with Abraham	38
Abraham's Visitors from Heaven	38
Abraham Believes	39
The Birth of Isaac	39
Abraham and Isaac	40
Isaac and Rebekah	41

### Jacob's Story

Jacob and Esau	42
Jacob's Dream	43
Jacob's Family	44
God Gives Families	45
Esau Forgives Jacob	45

### Joseph and His Family

Joseph and His Brothers	46	
Joseph's Troubles	47	
Joseph Helps Pharaoh	48	
Joseph Forgives	49	

#### Moses and the Exodus

The Birth of Moses	50
Moses and the Burning Bush	51
Moses and the Plagues	52
The Passover	54
Crossing the Red Sea	55

# Israel in the Wilderness

God Provides Manna and Quail	56
The Ten Commandments	57

Worship in the Tabernacle	58
The Twelve Spies in Canaan	58
The Bronze Serpent	59

# Israel in the Promised Land

60
61
62
63
64
65
65
66

### God Chooses David

David and Goliath	67
David and Jonathan	68
David Becomes King	69
Nathan and David	70

# **Great Prophets and Kings**

Solomon Builds the Temple	71
Jonah	72
King Hezekiah Prays	73

# Elijah and Elisha

God Cares for Elijah	74
Elijah and the Prophets of Baal	75
God Takes Elijah to Heaven	76
Hoorah for E!	76
Naaman and Elisha	77
Naaman Refrain	77

# God's People in Exile

Three Men in the Fiery Furnace	78
Daniel in the Lions' Den	78
Esther	79

# The Christmas Story

Birth of John Foretold	80
The Annunciation	80
Mary Visits Elizabeth	81
The Birth of John	82
An Angel Visits Joseph	82
The Birth of Jesus	83

\_aMz

 $\sim$ 

84
84
84
85
86
86
87

# Jesus and John the Baptist

John Prepares the Way	88
The Baptism of Jesus	88
The Temptation of Jesus	89

# Jesus and the Disciples

Jesus Calls the First Disciples	90
Jesus Calls Philip and Nathanael	91
Jesus Calls Matthew	92
Matthew	92
Jesus Changes Water into Wine	93
Jesus Teaches Nicodemus	94
Jesus and the Samaritan Woman	95

## Jesus Does Many Miracles

Jesus Rejected at Nazareth	96
Jesus Heals Many	97
Jesus Heals a Paralyzed Man	98
Jesus Calms a Storm	99
Jesus Heals Jairus's Daughter	100
Jesus Walks on Water	101
The Transfiguration	102
Jesus Heals a Blind Man	103

### Jesus Teaches and Preaches

The Beatitudes	104
Jesus Clears the Temple	105
Jesus Tells about God's Care	106
Jesus Feeds Five Thousand	106
Jesus Is Anointed	107
Jesus Sends Out Seventy-two	108
The Good Samaritan	109
Jesus, the Good Shepherd	110
Jesus Teaches Us to Pray	111
Jesus Raises Lazarus	112

# Jesus Goes to the Cross

The Prodigal Son	113
Jesus Heals Ten Men with Leprosy	114
Jesus Heals Ten Sick Men	115

Jesus and the Little Children	116
Jesus and Zacchaeus	117
The Widow's Mite	118
Jesus Gives the Lord's Supper	119
Peter Denies Jesus	120
Jesus Dies and Lives Again	121

# Jesus Rises from the Grave

Easter Morning	122
The Empty Tomb	123
Jesus Appears to Mary Magdalene	124
Jesus Appears on the Emmaus Road	125
Jesus Appears to Thomas	126
Jesus Reinstates Peter	127
Jesus Ascends into Heaven	128

# The Holy Spirit Leads the Apostles

God Sends the Holy Spirit	129
Peter and John Heal the Lame Man	130
God's Servant Stephen	131
Philip and the Ethiopian	132
Dorcas	133
Peter and Cornelius	134
Peter's Escape from Prison	135

# **Paul's Mission and Letters**

The Conversion of Paul	136
Paul and Barnabas	137
Paul and Timothy	137
Lydia Is Baptized	138
Paul and Silas in Prison	139
Philemon	140
Paul Sails for Rome	141
The Bible Tells Us So	142

### Heaven Is Our Home

	John's	Vision of Heaven
--	--------	------------------

143

Mz

0.

# INTRODUCTION

#### Purpose

Wiggle & Wonder is chock-full of educationally appropriate activities that will reinforce scriptural truths for young children in an engaging and enjoyable way. Because finger plays involve repetition, movement, patterning, cadence, and focusing attention—all key ways that young children process information these activities will also help children better learn and remember the Bible stories.

Part 1 has finger plays and litanies for Sunday School time that you will use over and over! These include rhymes and movement activities for openings and closings, prayers, snack time, transitions, and the Church Year, as well as ones that teach about our triune God and His love and care for us in Jesus.

Part 2 has finger plays and other active ways to teach and reinforce learning for many familiar Bible stories. While the book is designed primarily for use in a Sunday School setting, teachers in early childhood programs and Christian day schools, as well as parents at home, will find it an invaluable resource. To extend learning in these settings, there are suggested activities on each page linking the rhymes with skills that are taught throughout an early childhood curriculum.

# **Tips for Success**

Kids like finger plays, rhymes, and other activities, especially when they can join in the fun. Here are a few things you'll want to remember to keep them interested and involved:

- + Keep the children's abilities in mind and set realistic expectations. Some of the finger plays may work better with older children or may need to be shortened to just a few key lines for young children.
- Practice the finger play ahead of time until the words and actions feel comfortable and familiar. Feel free to change any words that are difficult and simplify the suggested actions.
- + Speak slowly and with expression to help children focus on what you are saying. Emphasize the action words, and use exaggerated actions that the children can see. Encourage the children to imitate what you are doing.
- + Do not be concerned if children don't join in right away, however, and never force participation.
- First, say the finger play with actions, allowing the children to observe.
  Then, repeat the finger play, teaching it in manageable sections. Repeat the actions with the children a few times so they become comfortable in doing them too. Teach them repetitive refrains and have them say those with you.
- + Use the Bible story finger plays to review the Bible story. Speak and act reverently. The children will imitate your attitude and actions.

# Part 1 Sunday School Time

TRANSITIONS AND WIGGLES OUT

# Jump for Joy

- Jump, jump, jump for joy! Jump.
- Jesus loves each girl and boy. Point to others.
- Jump, jump, jump so high; Jump.
- Jesus came from heaven to die. Point up.
- Jump, jump, jump all day; Jump.
- So once more we all shall say: Cup hands around mouth.
- Jump, jump, jump for joy! Jump.
- Jesus loves each girl and boy. Point to others.

#### VOCABULARY DEVELOPMENT

Substitute other action words for "jump," such as clap, skip, and wave. Do the appropriate action.





# Clap for Jesus

Clap hands each time you say, "Clap, clap, clap."

- Clap your hands if Jesus loves you. Clap, clap, clap.
- Clap your hands if you're forgiven. Clap, clap, clap.
- Clap your hands if Jesus loves you. Clap, clap, clap.
- Clap your hands if you're going to heaven. Clap, clap, clap.

#### **BODY AWARENESS**

Substitute other actions, such as "Touch your knees," "Jump on one foot," or "Pat your head." Do the corresponding action.

# Wiggles Out

- Clap your hands—clap, clap, clap.
- Jump in the air—jump, jump, jump.
- Stomp your feet—stomp, stomp, stomp.
- Turn around once—turn, turn, turn. Turn around.
- Walk to your seat—walk, walk, walk. Walk in place.
- Sit down quietly—shh, shh, shh. Touch index finger to lips.

#### MOVEMENT

Do the actions named in the poem. Have the children suggest others.

# Jesus Is with Us

- Clap your hands for Jesus, 1, 2, 3. He loves you, and He loves me. <sub>Clap.</sub>
- Stomp your feet for Jesus; He's our King. He protects from evil things! Stomp.
- Wave your arms for Jesus, left and right. He is with us day and night! Wave arms.

#### MUSIC

Give children rhythm instruments to play. Change the words; for example, "Blow your horn for Jesus, 1, 2, 3," "Beat your drum for Jesus; He's our King," or "Shake your cymbals for Jesus, left and right."

# My Body

- I have a very special gift; Point to self.
- Look what it can do! Point to eyes.
- It helps me jump up, oh, so high. Jump.
- It helps me bend down low. Bend.
- It helps me walk. It helps me run. Walk in place.
- It even helps me see. Point to eyes.
- It's my body—head to toes! Touch toes.
- God gave me ME! Point to self.

#### **BODY AWARENESS**

Have children identify different body parts and what each part does.



# Clean Up

Clean, clean, clean the room. Put your things away. Pretend to pick up toys.

Help, help, help, help— Then we'll sing and pray. Beckon with arm; fold hands in prayer.

#### **BEHAVIOR MODIFICATION**

Use this rhyme to teach children to work together to achieve a goal. Use it at the end of free time before the lesson begins. It can be sung to the tune of "Row, Row, Row Your Boat."

# Moses and the Plagues

# Exodus 5–10

Moses went to Pharaoh; Walk in place.

"God says, 'Let My people go.'" Point outward.

God turned the Nile to blood. Make waves like river.

But the pharaoh still said, "No!" Shake head no.

Moses went to Pharaoh; Walk in place.

"God says, 'Let My people go.'" Point outward.

God sent frogs hopping. <sub>Hop.</sub>

But the pharaoh still said, "No!" Shake head no.

Moses went to Pharaoh; Walk in place.

"God says, 'Let My people go.'" Point outward.

God sent millions of gnats to bite. Swat bugs off arms.

But the pharaoh still said, "No!" Shake head no. Moses went to Pharaoh; Walk in place.

"God says, 'Let My people go.'" Point outward.

God sent swarms of flies. Swat hands in front of face.

But the pharaoh still said, "No!" Shake head no.

Moses went to Pharaoh, Walk in place.

"God says, 'Let My people go.'" Point outward.

God made the cows die. Hold head sideways.


But the pharaoh still said, "No!" Shake head no.

Moses went to Pharaoh; Walk in place.

"God says, 'Let My people go.'" Point outward.

God sent sores to the Egyptians. Pick at arms.

But the pharaoh still said, "No!" Shake head no.





#### Moses went to Pharaoh; Walk in place.

- "God says, 'Let My people go.'" Point outward.
- God sent hail to beat the crops. Move hands, palms down, up and down.
- But the pharaoh still said, "No!" Shake head no.
- Moses went to Pharaoh; Walk in place.
- "God says, 'Let My people go."" Point outward.
- God sent locusts to eat the food. Put hands by mouth chewing.
- But the pharaoh still said, "No!" Shake head no.
- Moses went to Pharaoh; Walk in place.
- "God says, 'Let My people go.'" Point outward.
- God covered the land in darkness. Cover eyes.
- But the pharaoh still said, "No!" Shake head no.

#### LITERATURE

Have children draw pictures to illustrate each plague. Write the words from the finger play on the corresponding picture. Bind pages together into a classroom book.





#### ISRAEL IN THE WILDERNESS

# God Provides Manna and Quail

#### Exodus 16–17

Moses led God's Hebrew band, as they walked through desert sand. Stomachs rumbled, so they grumbled. Trudge, trudge, trudge.

Rub stomachs, walk in place.

"When in Egypt we could dine every day on food so fine,

Moses, heed us! Who will feed us?" Trudge, trudge, trudge. Pretend to eat.

So in evening without fail, God would send them scads of quail.

Also, heavenly bread was found every morning on the ground. Pretend to pick up things from ground.

God said, "This you must obey; eat My bread within a day.

If you don't, it will get germy, rotten, foul, and even wormy." Make sour face.

Thus the Lord, for forty years, answered all His people's fears,

Kept them safe through desert sand, till they reached the Promised Land. Hug self.

#### SCIENCE

Desert plants must live on little water. Show cacti and talk about why we don't touch them.

# The Ten Commandments

# Exodus 19–20

Moses went up Mount Sinai, just as God told him to do.

God gave him Ten Commandments, laws for living good and true. *Pretend to hike up mountain.* 

- Have no other gods, but Me; it's My love that sets you free. Point finger to sky in one-way sign.
- Use My name for prayer and praise, only in respectful ways. Bow head.
- Keep the Sabbath Day apart; worship Me with all your heart. Cross hands over heart.
- Honor parents with your love. They're a gift from up above. *Point up.*
- Do not kill or hurt each other; treat all kindly like a brother. Look mad; then smile.
- Husbands, wives, show love each day—faithful, loyal, never stray. Clasp hands.
- Do not steal things old or new, for they don't belong to you. Put hands behind back.
- Help your neighbors; don't tell lies; lift them up in others' eyes. Put hand over mouth.
- Do not covet your neighbor's house, workers, animals, or spouse. Shake head no.

#### SOCIAL SCIENCE

Rules keep us safe. Have children name one rule at home or school and how it keeps us safe.